

# PowerCycling PC Series Thermoelectric Cooler

Note: This product is not recommended for new designs.

This product series has been replaced with the PowerCycling PCX Series.

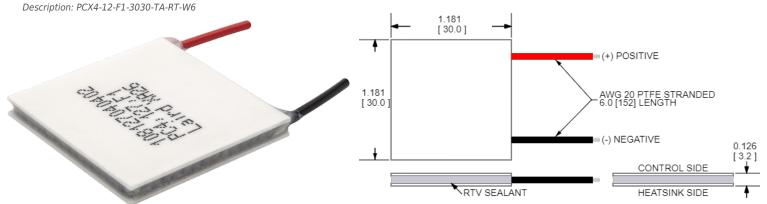
The recommended replacement is: MFG Part Number: 387005670

#### **Features**

- High thermal cycling capability
- Precise temperature control
- Reliable solid-state operationNo sound or vibration
- RoHS-compliant

#### **Applications**

- Thermoelectric Modules Accelerate PCR Thermal Cycling
- DNA Amplification (PCR)



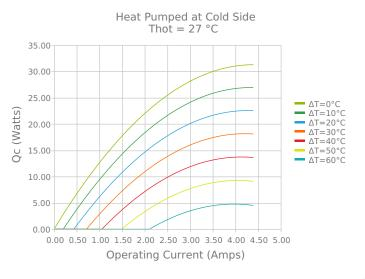
CERAMIC MATERIAL: Al₂O₃ SOLDER CONSTRUCTION: 232°C, SbSn

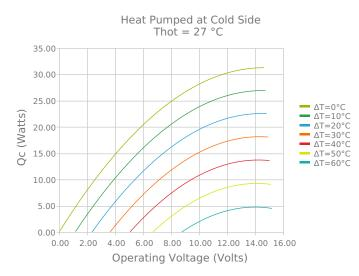
INCHES [ MM ]

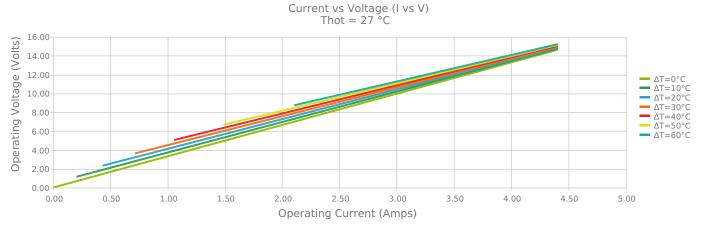
Note: Allow 0.020 in [0.5 mm] around perimeter of the thermoelectric cooler and lead wire attachment to accommodate sealant

## **ELECTRICAL AND THERMAL PERFORMANCE**

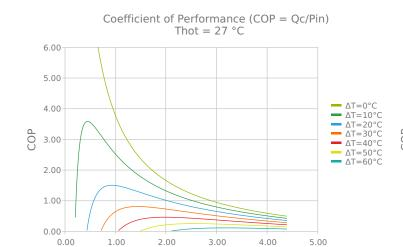
For maximum performance, be sure to orient the CONTROL side of the TEC against the application to be managed and the HEATSINK side against the heat sink or other heat rejection method. The CONTROL side is always opposite the side with lead attachments. Lead attachment is a passive heat loss and less impactful if located on the side that attaches to the heat exchanger.



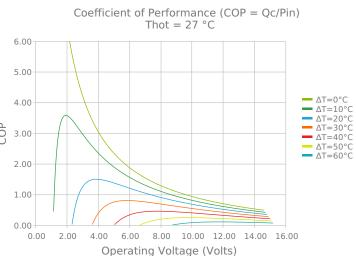




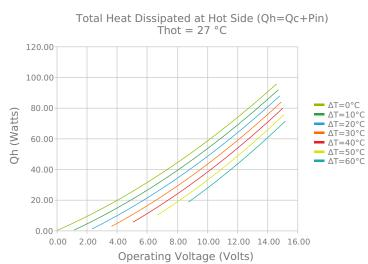


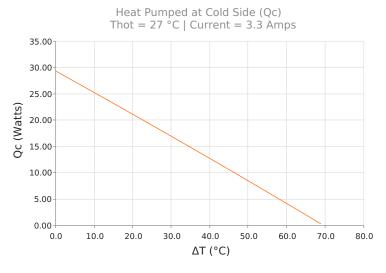


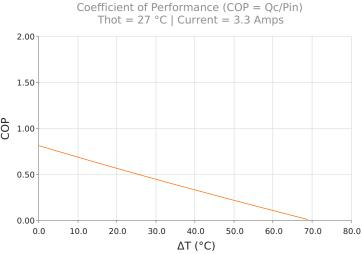
Operating Current (Amps)













## **SPECIFICATIONS\***

**Hot Side Temperature** 

 $Qcmax (\Delta T = 0)$ 

 $\Delta T max (Qc = 0)$ 

Imax (I @ ATmax)

Vmax (V @  $\Delta$ Tmax)

**Module Resistance** 

**Max Operating Temperature** 

Weight

27.0 °C	50.0 °C	80.0 °C
31.3 Watts	33.9 Watts	36.8 Watts
70.5°C	78.8°C	88.8°C
3.9 Amps	3.8 Amps	3.7 Amps
13.9 Volts	15.4 Volts	17.4 Volts
3.32 Ohms	3.72 Ohms	4.23 Ohms
120 °C		
11.0 gram(s)		

#### **FINISHING OPTIONS**

Suffix	Thickness	Flatness / Parallelism	<b>Hot Face</b>	Cold Face	<b>Lead Length</b>
TA	3.200 ±0.025 mm 0.126 ± 0.0010 in	0.025 mm / 0.025 mm 0.001 in / 0.001 in	Lapped	Lapped	152.4 mm 6.00 in

#### **SEALING OPTIONS**

Suffix	Sealant	Color	<b>Temp Range</b>	Description
RT	RTV	Translucent or White	-60 to 204°C	Non-corrosive, silicone adhesive

## **NOTES**

- 1. Max operating temperature: 120°C
- 2. Do not exceed Imax or Vmax when operating module
- 3. Reference assembly guidelines for recommended installation
- 4. Solder tinning also available on metallized ceramics

Any information furnished by Laird and its agents, whether in specifications, data sheets, product catalogues or otherwise, is believed to be (but is not warranted as being) accurate and reliable, is provided for information only and does not form part of any contract with Laird. All specifications are subject to change without notice. Laird assumes no responsibility and disclaims all liability for losses or damages resulting from use of or reliance on this information. All Laird products are sold subject to the Laird Terms and Conditions of sale (including Laird's limited warranty) in effect from time to time, a copy of which will be furnished upon request.

© Copyright 2019-2022 Laird Thermal Systems, Inc. All rights reserved. Laird™, the Laird Ring Logo, and Laird Thermal Systems™ are trademarks or registered trademarks of Laird Limited or its subsidiaries.

Revision: 00 Date: 06-01-2022

Print Date: 06-15-2022

<sup>\*</sup> Specifications reflect thermoelectric coefficients updated March 2020